
Ten Essential Design Principles for Teaching **History**

History has always been a subject that fascinates students, as it allows them to explore the past and understand how it shapes the present. Teaching history effectively requires a strategic approach that engages students and helps them grasp the significance of historical events.

Designing history lessons that are both informative and captivating can be a challenging task. However, by incorporating these ten essential design principles, educators can create a learning environment that ensures students develop a deep appreciation and understanding of history.

1. Storytelling

A compelling narrative is crucial when teaching history. Engage students by presenting historical events as captivating stories, with characters, conflicts, and resolutions. Encourage students to analyze and interpret the motives and actions of historical figures.




A Primer for Teaching Women, Gender, and **Sexuality in World History: Ten Design Principles** (Design Principles for Teaching History)

by Mark P. Witton(Kindle Edition)

★ ★ ★ ★ 5 out of 5

Language : English File size : 1028 KB Text-to-Speech : Enabled Screen Reader : Supported Enhanced typesetting: Enabled Word Wise : Enabled Print length : 168 pages





2. Primary Sources

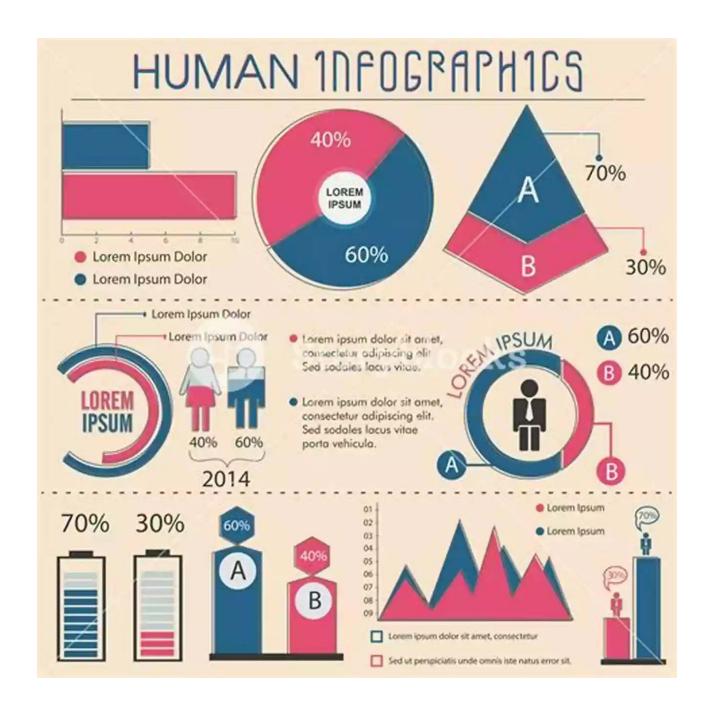
Expose students to primary sources that provide direct accounts of historical events. Letters, diaries, maps, photographs, and artifacts can offer a unique perspective, helping students gain a deeper understanding of the past. Ensure these primary sources are easily accessible for students to explore and analyze.

3. Critical Thinking

Encourage critical thinking by asking students to evaluate historical evidence, arguments, and interpretations. Teach them to analyze multiple perspectives and develop their own informed s. Provide opportunities for debates, discussions, and analytical writing.

4. Visual Representation

Incorporate visual aids such as charts, maps, diagrams, infographics, and timelines to enhance comprehension. Visual representation helps students visualize historical data, patterns, and connections. It also facilitates comparisons between different eras, cultures, and events.



5. Incorporate Technology

Utilize technology to enhance engagement and provide interactive learning experiences. Online resources, virtual field trips, documentaries, and digital archives can bring history to life. Leverage multimedia tools to enrich lessons and capture students' attention.

6. Contextualization

Help students understand historical events within their broader context. Explore the social, political, economic, and cultural factors that influenced these events. Develop students' historical empathy by encouraging them to imagine themselves in various historical periods.

7. Inquiry-Based Learning

Promote inquiry-based learning by encouraging students to ask questions and seek answers through research and analysis. Provide opportunities for independent and group investigations, stimulating intellectual curiosity and fostering critical inquiry skills.

8. Authentic Assessments

Move beyond traditional tests and quizzes and create authentic assessments that mirror real-world challenges. Assign projects that require students to apply historical analysis to present arguments, create exhibits, or deliver presentations. This approach provides a more comprehensive assessment of their understanding.

9. Multimodal Learning


Vary teaching methods to accommodate different learning styles. Combine auditory, visual, and kinesthetic techniques to ensure that all students can engage effectively. Provide opportunities for hands-on activities, class discussions, multimedia presentations, and written reflections.

10. Cultivate Historical Reflection

Encourage students to reflect on the relevance of history in their lives. Help them connect the past with the present and understand how historical events shape contemporary society. Foster a sense of personal connection and inspire

students to become active citizens who learn from the past to build a better future.

By incorporating these ten design principles into their history curriculum, educators can create an engaging and effective learning environment. When students feel connected to history, they become active participants rather than passive recipients of knowledge. The result is a deeper understanding and appreciation of the events that have shaped the world we live in today.



A Primer for Teaching Women, Gender, and Sexuality in World History: Ten Design Principles (Design Principles for Teaching History)

by Mark P. Witton(Kindle Edition)

★ ★ ★ ★ 5 out of 5
Language : English
File size : 1028 KB
Text-to-Speech : Enabled
Screen Reader : Supported
Enhanced typesetting: Enabled

Print length : 168 pages

Word Wise



: Enabled

A Primer for Teaching Women, Gender, and Sexuality in World History is a guide for college and high school teachers who are teaching women, gender, and sexuality in history for the first time, for experienced teachers who want to reinvigorate their courses, for those who are training future teachers to prepare their own syllabi, and for teachers who want to incorporate these issues into their world history classes. Merry E. Wiesner-Hanks and Urmi Engineer Willoughby present possible course topics, themes, concepts, and approaches while offering

practical advice on materials and strategies helpful for teaching courses from a global perspective in today's teaching environment for today's students. In their discussions of pedagogy, syllabus organization, fostering students' historical empathy, and connecting students with their community, Wiesner-Hanks and Willoughby draw readers into the process of strategically designing courses that will enable students to analyze gender and sexuality in history, whether their students are new to this process or hold powerful and personal commitments to the issues it raises.



Tango For Chromatic Harmonica Dave Brown: Unleashing the Soulful Melodies

The hauntingly beautiful sound of the chromatic harmonica has mesmerized music enthusiasts for decades. It is an instrument that effortlessly blends with various genres,...



How To Tie The 20 Knots You Need To Know

Knot-tying is an essential skill that everyone should possess. Whether you're an outdoor enthusiast, a sailor, or simply a regular person who enjoys DIY...




The Politics Experiences and Legacies of War in the US, Canada, Australia, and New Zealand

War has always had a profound impact on nations, shaping their politics, experiences, and legacies. This article examines how the United States, Canada, Australia,...



The Psychedelic History Of Mormonism Magic And Drugs

Throughout history, the connections between religion and altered states of consciousness have always been fascinating. One such connection that may surprise many is the...



The Practical Japan Travel Guide: All You Need To Know For A Great Trip

Japan, known for its unique blend of tradition and modernity, is a fascinating country that offers endless wonders to explore. From ancient temples to...




The Alpha And Omega Of The Great Pyramid: Unlocking the Mysteries of the Ancient Wonder

The Great Pyramid of Giza is undeniably one of the most fascinating structures in the world. Standing tall and proud for thousands of years, its...



Digital Subtraction Flash Cards in Color: Shuffled Twice to Help You Memorize Arithmetic!

Mathematics is an essential subject that plays a crucial role in our everyday lives. It forms the foundation for problem-solving skills and logical thinking. As...



Unveiling the Enigma: Explore the Fascinating World of Bang Barry Lyga

Hello, dear readers! Today, we have a real treat for all literature enthusiasts as we dive deep into the captivating world of Bang Barry Lyga. Renowned for his exceptional...